# **DEM Modeling and Optimization of the High Energy Ball Milling**

MOHSEN MHADHBI Laboratory of Useful Materials National Institute of Research and Physicochemical Analysis Technopole Sidi Thabet 2020 Ariana TUNISIA

*Abstract:* - The Discrete Element Method (DEM) is a numerical method for simulating the dynamics of particles processes. This present work focuses on DEM simulations of a scale laboratory planetary ball mill through DEM Altair 2021.2 software to optimize and modulate the milling parameters. The simulation results show a good agreement with the experiments. The numerical model is shown to be a promising tool for the knowledge of dry milling in a planetary ball mill.

Key-Words: - High-energy ball milling, Simulation, Optimization, Parameters, Modeling.

Received: June 5, 2021. Revised: March 11, 2022. Accepted: April 13, 2022. Published: June 29, 2022.

### **1** Introduction

The discrete (or distinct) element method (DEM) was first developed by Cundal and Strack [1] to simulate granular soil. Xie et al. [2] investigated the influence of filling level on the wear of liner and vibration of a semi-autogenous grinding (SAG) mill by using DEM approach. They concluded that the high-energy collision between liner and milling media was the principal cause for mill vibration and liner wear. Xie and Zhao [3] applied DEM to study the influence of fluid, friction coefficient, and milling speed on the wear rate in a planetary ball mill. The results showed that drag force and torque from fluid could decrease the particle wear and that the rotation revolution radius affected the mill speed. Therefore, the impact energy of the particles, in ball mills, under various operating conditions was analyzed by DEM simulations [4]. It was showed that the impact energy was influenced by the operating conditions of milling. Zeng et al. [5] used DEM approach to investigate the influences of rotation speed and particle shape on flow behaviors in a vertical rice mill. They revealed that effects of ratio on the milling rely on rotation speed and that mean collision rate increase with increasing ratio for a lower rotation speed. Zeng et al. [6] used a numerical discrete element method (DEM) and particle replacement model (PRM) to simulate grain breakage in a vertical rice mill. The simulation results showed that the proposed method was an effective and efficient guidance to explain the mechanisms occurring in rice mill. Xie et al. [7] applied DEM for modeling a SAG mill with spherical and polyhedral media. They revealed that

the charging of particles in the polyhedron-sphere milling system was blocked by polyhedral particles and that the energy collision between liner and material has increased remarkably. A combined physical and DEM approach was used to investigate cubical and spherical particles behavior in tumbling mills [8]. It was showed that changing spherical to cubical particles increased the simulation time by 35 folds. Pedrayes et al. [9] used DEM to characterize the load torque of tumbling ball mills in the frequency domain. They concluded that load torque signal contains sufficient information to characterize the load level of the ball mill. Similarly, the effects of filling level on the rice milling accuracy of rice in the friction rice mill were studied using DEM approach [10]. The obtained results showed that with increase of filling level, additional particles penetrate outside ring subsequently principally inner ring.

Powell et al. [11] used DEM modeling to simulate the dynamics of ball movement in an industrial scale ball mill.

Some researchers [12] have validated the DEM simulations using Positron Emission Particle Tracking (PEPT) experiments in rotating drums. They concluded a strong statistical agreement between the tuned DEM and PEPT data. Other researchers [13] studied the influence of contact parameters on charge motion and power draw by DEM modeling of a scale laboratory ball mill. They demonstrate agreement between simulations and experiment.

This paper aims to study the effects of mill speed on the load behavior during milling process. The simulations of the milling media were conducted by Altair 2021.2 software.

### 2 Materials and Methods

In this section, we provide the software used for the simulation, the instrument used for milling, and the input parameters for DEM simulation.

#### 2.1 Discrete Element Model

The simulations were performed by Altair 2021.2 Software [14] that is designed for the simulation and analysis of bulk particle handling and processing operations. Therefore, the Hertz Mindlin is the contact model used in DEM because of its accurate and efficient. The normal and tangential contact forces are calculated based on the Hertz theory [15] and Mindlin and Deresiewicz theory [16], respectively. The tangential force uses the Coulomb's law of dry friction. The coefficient of restitution is a function of the normal and tangential components. This section was detailed in a previous work [17].

#### 2.2 Instrument

The high-energy planetary ball mill [18] fabricated by German Fritsch Company (type Pulversiette 7) was used in the simulation. This mill consists of a rotating support disk (called turn table) and two milling vials, as presented in Fig. 1.



Fig.1. Pulverisette 7 planetary ball mill and vials used in experiment.

Fig. 2 shows the operating principle of the planetary ball mill. The supporting disk and the vials, containing the balls and powder, rotate in opposite directions.

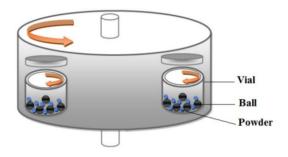


Fig.2. The operating principle of the planetary ball mill.

#### 2.3 Simulation Parameters

The parameters of the materials used in the DEM simulations are shown in Table 1. These DEM parameters were determined from experimental and references [19]. The diameter of the milling balls was fixed as 15 mm.

During simulation, the powder particles are considered as spheres in order to reduce the required computation time. The volume of a powder particle was assumed equal the volume of a sphere with a diameter of 1.2 mm.

Table 1. The parameters for DEM simulations	[19]	
---	------	--

Personator	
Parameter	Value
Revolution speed (rpm)	350
Rotational speed (rpm)	700
Density of vial and balls $(kg/m^3)$	7700
Density of powder (kg/m <sup>3</sup> )	4000
Poisson's ratio of vial and balls	0.27
Poisson's ratio of powder	0.3
Young's modulus of vial and balls (Pa)	$1.8 \times 10^{11}$
Young's modulus of powder (Pa)	1×10 <sup>7</sup>
Restitution coefficient of ball-ball and	0.75
ball-vial	
Restitution coefficient of powder-	0.3
powder	
Restitution coefficient of powder-ball	0.5
and powder-vial	
Static friction coefficient of ball-ball	0.5
and ball-vial	
Static friction coefficient of powder-	0.7
powder	
Static friction coefficient of powder-ball	0.7
and powder-vial	
Rolling friction coefficient of ball-ball	0.01
and ball-vial	
Rolling friction coefficient of powder-	0.15
powder	
Rolling friction coefficient of powder-	0.15
ball and powder-vial	
Time step (s)	1.01×10 <sup>-4</sup>

## **3** Results and Discussion

Fig. 3 shows the ball charge motion inside the mill in different characteristics zones and positions: (1) the head represents the highest point of the liner that is still in contact with the particles (also called the apex of charge trajectory); (2) the shoulder represents the region where the cascading material flows down; (3) the dead zone which is colored blue; (4) the bulk toe represents the point of intersection of tumbling charge with mill shell; (5) the impact toe (crushing toe) represents the region where cataracting charge impacts shell or bulk charge; and (6) the cascading charge which is colored red.

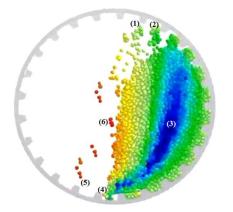


Fig.3. The ball charge motion in characteristics zones and positions.

Fig. 4 shows the snapshots of particles and balls motion during the ball milling process. Thus, the color indicates the particles velocity from blue (slow) to red (fast). By analyzing the trajectory of the milling media during the simulation of milling, the following conclusions can be drawn: at the begining (Fig. 4a), it can be seen that the milling media going up to a lower height. After that, with increasing the milling time (Fig. 4b), it can be seen that that the milling media going up to a great height due to the increase of kinetic energy. Furthermore, when the milling time is increased (Fig. 4c), the milling media were thrown towards the center of vial, which is caused by the centrifugal acceleration created by the planetary motion. Finally, for prolonged milling time (Fig. 4d), it can be observed that the milling media were located at toe and shoulder regions. The motion patterns observed in the simulation were also reported in several studies [20-22].

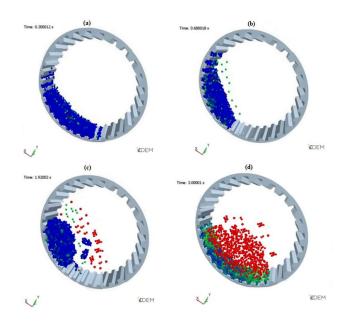


Fig.4. Snapshots of milling media during the ball milling.

In general, it can be seen from the simulation results that the DEM model is able to predict the milling media of the laboratory ball mill for different characteristics zones and positions. Therefore, additional DEM simulations are required to fully understand the milling mechanism.

## 4 Conclusion

In conclusion, DEM simulations were employed to optimizing and modeling the milling media in a planetary ball mill. DEM simulations can be used to calculate collision rates of balls and powder particles in a laboratory scale ball mill. More work would be complemented in our future research.

References:

- [1] P.A. Cundall and O.D.L. Strack, A discrete numerical model for granular assemblies, *Geotechnique*, Vol. 29, 1979, pp. 47-65. https://doi.org/10.1680/geot.1979.29.1.47
- [2] C. Xie, Y. Zhao, T. Song and Y. Zhao, Investigation of the effect of filling level on the wear and vibration of a SAG mill by DEM, *Particuology*, Vol. 63, 2022, pp. 24-34. https://doi.org/10.1016/j.partic.2021.04.009
- [3] C. Xie and Y. Zhao, Investigation of the ball wear in a planetary mill by DEM simulation, *Powder Technology*, Vol. 398, 2022, pp. 117057.

https://doi.org/10.1016/j.powtec.2021.117057

- [4] C.T. Jayasundara and H.P. Zhu, Impact energy of particles in ball mills based on DEM simulations and data-driven approach, *Powder Technology*, Vol. 395, 2022, pp. 226-234. https://doi.org/10.1016/j.powtec.2021.09.063
- [5] Y. Zeng, B. Mao, A. Li, Y. Han and F. Jia, DEM investigation of particle flow in a vertical rice mill: Influence of particle shape and rotation speed, *Powder Technology*, Vol. 399, 2022, pp. 117105.
  - https://doi.org/10.1016/j.powtec.2021.117105
- [6] Y. Zeng, B. Mao, F. Jia, Y. Han and G. Li, Modelling of grain breakage of in a vertical rice mill based on DEM simulation combining particle replacement model, *Biosystems Engineering*, Vol. 215, 2022, pp.32-48. https://doi.org/10.1016/j.biosystemseng.2021.1 2.022
- [7] C. Xie, H. Ma, T. Song and Y. Zhao, DEM investigation of SAG mill with spherical grinding media and non-spherical ore based on polyhedron-sphere contact model, *Powder Technology*, Vol. 386, 2021, pp. 154-165. https://doi.org/10.1016/j.powtec.2021.03.042
- [8] Z. Bibak and S. Banisi, A combined physical and DEM modelling approach to investigate particle shape effects on load movement in tumbling mills, *Advanced Powder Technology*, Vol. 32, No3, 2021, pp. 916-930. https://doi.org/10.1016/j.apt.2021.01.034
- [9] F. Pedrayes, J.G. Norniella, M.G. Melero, J.M. Menéndez-Aguado and J.J. del Coz-Díaz, Frequency domain characterization of torque in tumbling ball mills using DEM modelling: Application to filling level monitoring, *Powder Technology*, Vol. 323, 2018, pp.433-444. https://doi.org/10.1016/j.powtec.2017.10.026
- [10] A. Li, F. Jia, J. Zhang, Y. Han, X. Meng, P. Chen, Y. Wang and H. Zhao, The effects of filling level on the milling accuracy of rice in the friction rice mill, *Powder Technology*, Vol. 398, 2022, pp.117052.

https://doi.org/10.1016/j.powtec.2021.117052

[11] M.S. Powell, N.S. Weerasekara, S. Cole, R.D. LaRoche and J. Favier, DEM modelling of liner evolution and its influence on grinding rate in ball mills, *Minerals Engineering*, Vol. 24, No.3–4, 2011, pp. 341-351.

https://doi:10.1016/j.mineng.2010.12.012

[12] T.L. Moodley and I. Govender, Experimental validation of DEM in rotating drums using Positron Emission Particle Tracking, *Mechanics Research Communications*, Vol.121, 2022, pp. 103861.

https://doi.org/10.1016/j.mechrescom.2022. 103861

[13] D. Boemer and J.P. Ponthot, DEM modeling of ball mills with experimental validation: influence of contact parameters on charge motion and power draw, *Computational Particle Mechanics*, Vol. 4 2017, pp. 53-67.

https://doi.org/10.1007/s40571-016-0125-4

- [14] https://altairengineering.fr/simulation-021-2/#
- [15] H.R. Hertz, Uber die beruhrung fester elastischer korper und uber die harte, Journal für die reine und angewandte Mathematik, Vol. 92, 1881, pp. 156–171.
- [16] R.D. Mindlin and H. Deresiewicz, Elastic spheres in contact under varying oblique forces, Journal of Applied Mechanics, Vol. 20, 1953, pp.327–344.

https://doi.org/10.1115/1.4010702

- [17] M. Mhadhbi, Simulations of Planetary Ball Mill Using Discrete Element Method Modeling. International Journal of Applied Physics, Vol. 6, 2021, pp. 36–41. ISSN: 2367-9034
- [18] https://www.fritschinternational.com/samplepreparation/milling/planetarymills/details/product/pulverisette-7-classicline/
- [19] K.C. Kim, T. Jiang, Y. Xu, N.I. Kim, H.S. Jin and J.C. Kim, Application of discrete element simulation in mechanical activation of boron concentrate, Powder Technology, Vol. 382, 2021, pp.441–453. https://doi.org/10.1016/j.powtec.2020.12.0 31.
- [20] S. Rosenkranz, S. Breitung-Faes and A. Kwade, Experimental investigations and modelling of the ball motion in planetary ball mills, Powder Technology, Vol. 212, 2011, pp. 224–230. https://doi.org/10.1016/j.powtec.2011.05.0 21.
- [21] A.S. Rogachev, D.O. Moskovskikh, A.A. Nepapushev, T.A. Sviridova, S.G. Vadchenko, S.A. Rogachev and A.S.

Mukasyan, Experimental investigation of milling regimes in planetary ball mill and their influence on structure and reactivity of gasless powder exothermic mixtures, Powder Technology, Vol. 274, 2015, pp. 44–52.

https://doi.org/10.1016/j.powtec.2015.01.0 09.

[22] P. W. Cleary and R. D. Morrison, Understanding fine ore breakage in a laboratory scale ball mill using DEM, Minerals Engineering, Vol. 24, 2011, pp. 352–366. https://doi.org/10.1016/j.mineng.2010.12.0 13

### Author Contributions:

Mohsen Mhadhbi carried out the simulation and wrote the paper throughout.

Sources of funding for research presented in a scientific article or scientific article itself No funding to declare.

Creative Commons Attribution License 4.0 (Attribution 4.0 International, CC BY 4.0)

This article is published under the terms of the Creative Commons Attribution License 4.0 https://creativecommons.org/licenses/by/4.0/deed.en US

ISSN: 2367-895X